



Valotch Saw




Jade

We make what you need, to make windows and doors








Jade

Designing for your needs

Engineering and Design Expertise

Do you need a bespoke machine or tooling package to deliver a turnkey solution that will simplify your window and door fabrication?


With a unique manufacturing capability and hands-on industry knowledge, we analyse your requirements and challenges to establish the most relevant specialist machinery and bespoke tooling solution. We create digital assets of your requirements, allowing our design team to create software models and carry out physical pre-delivery trials.



024 7636 5336 sales@jade-eng.co.uk jade-eng.co.uk

JadeTooling

Precision Tooling for the window and door industry



JadeMachines

Specialist Machinery for the window and door industry



JadeConsult

A unique consultancy service for the window and door industry

